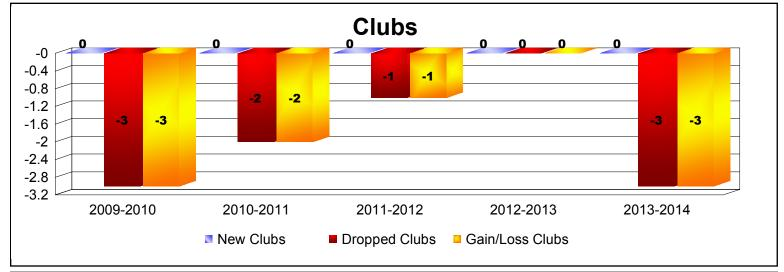
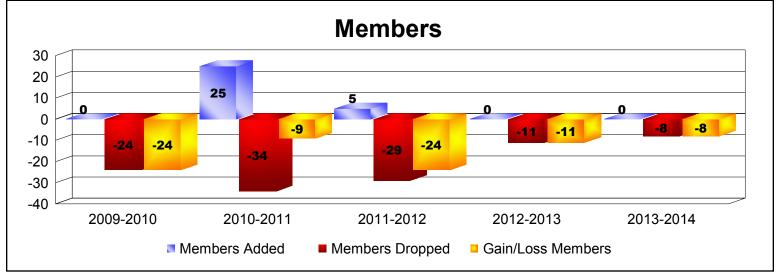
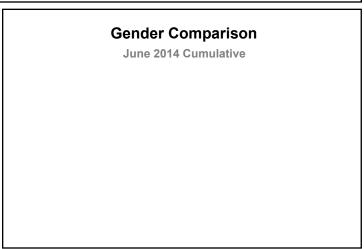
**Disbanded Districts**As of June 2014 Cumulative

Year	New Clubs	Dropped Clubs	Gain/ Loss Clubs	New Members	Charter Members	Reinstate Members	Transfer Members	Total Member Added	Total Members Dropped	Gain/ Loss Members
2009-2010	0	-3	-3	0	0	0	0	0	-24	-24
2010-2011	0	-2	-2	21	0	3	1	25	-34	-9
2011-2012	0	-1	-1	4	0	0	1	5	-29	-24
2012-2013	0	0	0	0	0	0	0	0	-11	-11
2013-2014	0	-3	-3	0	0	0	0	0	-8	-8
Average	0	-2	-2	5	0	1	0	6	-21	-15









MBR0065 Page 1 of 1 9/2/2014 12:32:09PM